

P.O. Box 892, Spring Hill. 4004 P (07) 3257 7224 | F (07) 3257 7223 email@seqdesignanddrafting.com.au

Thank you for choosing SEQ Building Design for your home design project.

To begin your design journey and to get you really thinking about what the perfect design means to you I have enclosed your SEQ Design Kit.

We always give 100% to ensure our clients past and present receive the perfect design for their needs. If you believe this to be the case, and find the level of services and quality of our work to exceed your expectations, we'd really appreciate you telling your friends all about us.

Yours sincerely

Ryan Wood SEQ Building Design Ph: 07 3257 7224



DESIGN KIT



SCOPE

With over two decades of designing for the Queensland lifestyle the SEQ Building Design team have an intimate understanding of the 'must haves' for designing visually appealing homes that are highly livable in Brisbane's subtropical climate.

What we have also learned is how to listen...

Working closely with our clients and pinpointing their exact requirements is what we pride ourselves on and is what enables us to deliver the best, most personalised design outcomes.

Within this kit is a carefully thought-out plan that has helped many Queensland home owners, just like you, get the most from their home renovation design.

We are not setting out to teach you to design (that's our job), the focus of this Design Kit is on getting you to <u>really</u> think about how you use your living spaces, and how your lifestyle impacts the livability of your home and ways you can future proof your home design for many years of enjoyment.

SEQ Building Design

Ph: 07 3257 7224

REQUIREMENTS



INSPIRATION

Start collecting samples of what you like in a home, this can be photos taken with your camera phone, magazine clippings or display brochures. Places these in a folder along with the notes you will be making below.

WRITE YOUR WISH LIST Draw up two columns on a sheet of paper, the first column labeled 'Must Haves' and the second labeled 'If Possible'. Now list everything you would like in your home design to either column based on the level of importance.	MUST HAVE	IF POSSIBLE
--	-----------	-------------

EXAMINE YOUR HOME What do you like and dislike about your current home?	LIKES	DISLIKES

NOTE PROBLEM AREAS Make a note of uncomfortable rooms in your home and the reasons why. The SEQ Building Design team can suggest ways to improve these areas and avoid the same problems reoccurring in your new home.	REQUIRED	NOTES
in your new nome.		

HOW DO YOU USE YOUR HOME Consider the people who frequent your home and whether your needs will change in the future. Incorporating a safe and accessible layout can make a home more child, elderly or disabled friendly.	REQUIRED	NOTES

REQUIREMENTS

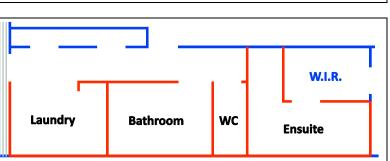


Summer

ZONE YOUR HOME Be mindful of unoccupied parts of your home that won't require cooling or heating, these areas can be screened off to save power. Bedroom 2 Bedroom 3 Bedroom 4 Bedroom 5 Bedroom 6 Bedroom 7 Bedroom 8 Bedroom 9 Bedroom 9

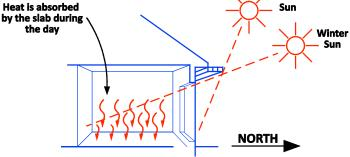
GROUP WET AREAS

Costs saving can be achieved by locating bathrooms, toilets and laundry's close to each other with your hot water system nearby.



NATURAL LIGHT

Maximize natural lighting indoors and design lighting efficiently through the careful allocation of windows, skylights and room layout.



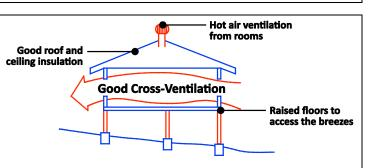
SOLAR BENEFITS

The summer sun arc is at almost right angles to the earth's surface whereas the winter sun arc is much lower in the

northern sky while summer breezes (topography dependent) generally come from the north east. Generally we want living areas on the north side to benefit from light and the warming winter sun, bedrooms on the south side for cool sleeping areas and utility rooms on the west and south west sides to shade the remainder of the house from hot western sun. Significant glazing areas and verandas should be located to a north east aspect to capture cooling summer breezes.

NATURAL VENTILATION

In Brisbane's subtropical climate taking advantage of cross breezes is essential of a comfortable home. The location of your home is a determining factor in how many cool breezes the local area will have in summer, take note of which direction these come from.

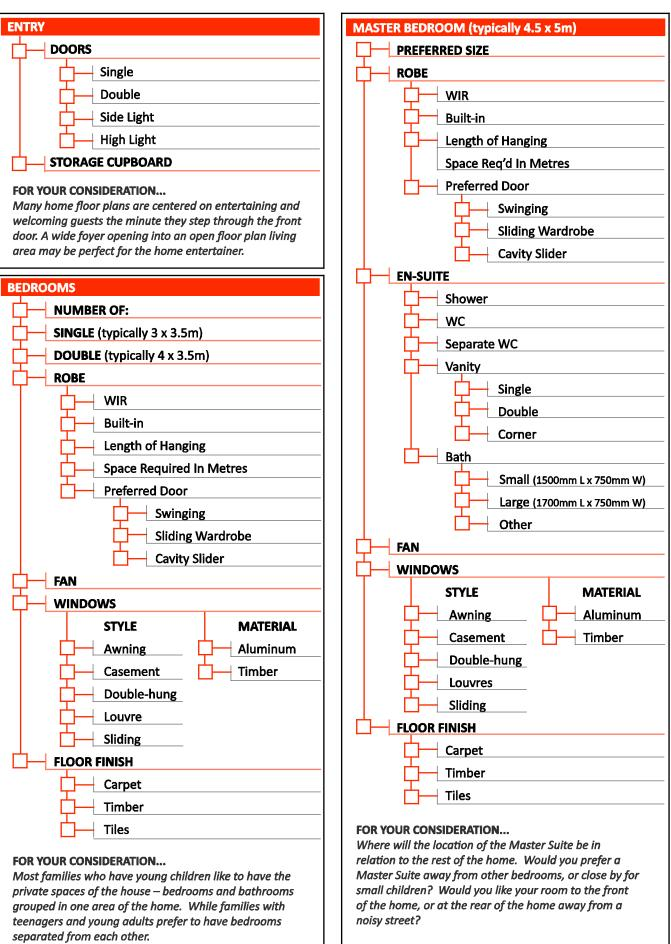


REVIEW AND REVISE

Read back through the information you gathered, if it helps, walk through your home as you are doing so to ensure your listed requirements will be a practical improvement to your lifestyle, revise accordingly.


MASTER LIST





MASTER LIST





WHAT WE'LL CONSIDER...

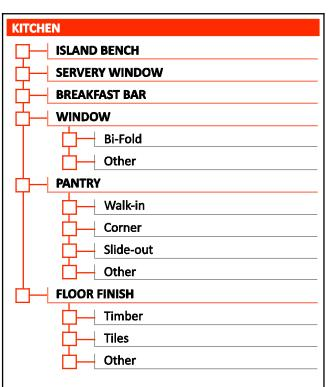
For costs reasons we'll aim to centralise the plumbing in the house by keeping all of the plumbing close together. For example, we try to stack bathrooms next to one another and set the kitchen and laundry room adjacent to each other so that the plumbing can share common walls.

LAUNDRY
CUPBOARD
BENCH
Sink in Bench
Cupboards Under
STAND ALONE SINK
HANGING SPACE REQUIRED
WASHER
DRYER OVER WASHER
STORAGE
Linen Size

	Linen Size
<u>_</u>	Broom
<u> </u>	Other

FOR YOUR CONSIDERATION...

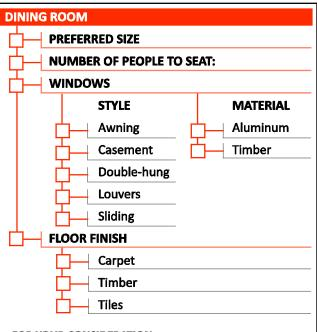
We all need storage space, but sometimes it's harder to plan than you'd expect. If you're not a huge fan of sideboards and armories, we can plan closets in spaces that you otherwise wouldn't be using.



FOR YOUR CONSIDERATION...

If your family loves to cook and eat, a large eat-in kitchen or a large kitchen with a breakfast bar, might be essential.

Do you want it flowing onto the deck where you would enjoy the majority of your family meals , or do you want it central to the living areas in your home?

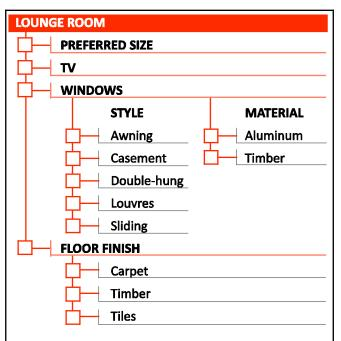


FOR YOUR CONSIDERATION...

Dining rooms can be a great addition to a family home where formal meals are enjoyed together on a regular basis, however if the dining room is less regularly used then we will aim to situate this room so that it is not a thoroughfare from kitchen to living areas.

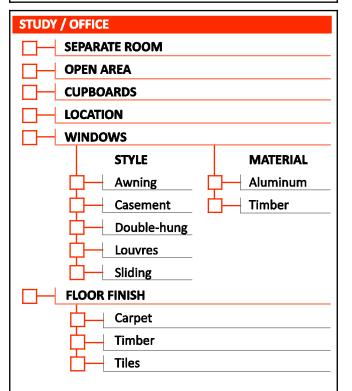
MASTER LIST





FOR YOUR CONSIDERATION...

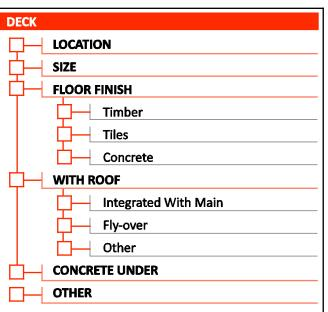
If you have a very informal family style, you can position your lounge room or family room to be the focal point of your house.



FOR YOUR CONSIDERATION...

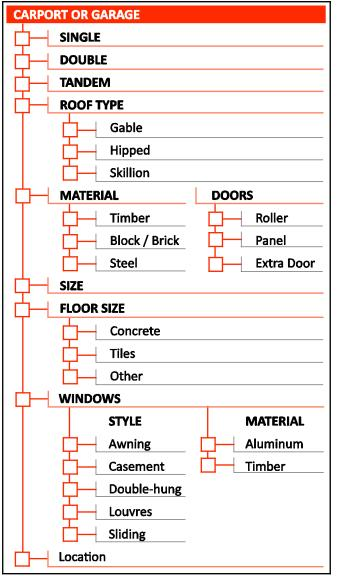
Be sure to consider how accessible you will be to your family members while you are in your study / office. Where the room will be heavily used and solitude will be an important factor perhaps placing your study / office in a separate zone to living areas will eliminate distractions.

For the home office that will be frequented by clients, we would locate close to the formal entry way to ensure clients are not funneled through living areas to access your office.



FOR YOUR CONSIDERATION...

We don't need to tell you that Queensland living is all about the deck, outdoor entertainment areas, and fantastic weather and breezes. How big do you need your deck? Consider BBQ and outdoor furniture?





WHAT NEXT...

DESIGN KIT

We recommend you print out a copy and walk through your home and give careful consideration to questions being asked. The more information (no matter how minor) is included the greater the insight you will provide to your designer.

On completion, return to SEQ Building Design via email so we can get acquainted with your design requirements prior to your design consultation.

DESIGN CONSULTATION

Your design consultation is where we discuss your requirements and explore preliminary design ideas based on the information provided from your design kit.

The design consultation enables the SEQ Building Design team to align your requirements with good design principals, also to provide a sounding board for new ideas and options you may not have considered.

HAVE A QUESTION?

If you have any questions at any stage prior to your design consultation please don't hesitate to contact us...

Phone: 07 3257 7224 Fax: 07 3257 7225 Email: email@seqdesignanddrafting.com.au